

ELLIOT **GOES TO THE HOSPITAL**



Use QR Code to watch read aloud

MY BODY NEEDS AN MRI



©2024 Elliot Hospital Child Life Program





Hi, my name is Elliot!

I'm going to the hospital because the doctor needs pictures of the inside of my body.







Lots of kids come to the hospital to get pictures of the inside of their body. The hospital uses a special camera called an MRI.

I can choose to bring a comfort item with me from home!

When I get to the hospital, we will walk to the Radiology front desk to let them know we are here.



6

Then, we will sit down. An MRI Technologist will come meet us.





This is the MRI camera. It looks like a giant donut.



When it's time, I will lay on the MRI table. The table will move, but the MRI camera will not touch my body. If they need pictures of my head, I will wear a special helmet like this.





They may ask me to lay in different positions so they can get all the pictures they need.

I might lay with my head close to the camera. I might lay with my feet close to the camera.

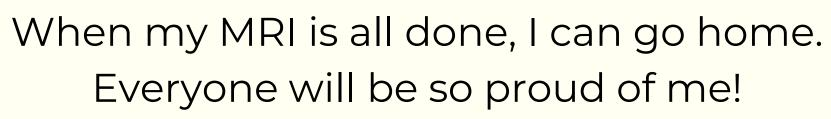



The MRI will make big sounds. I will wear headphones. I can choose to listen to music during my MRI. I can tell the MRI Technologist what music I want.



My job is to keep my body still, so the pictures come out clear.

The MRI takes pictures slowly. I can ask my MRI Technologist how long my MRI will be.



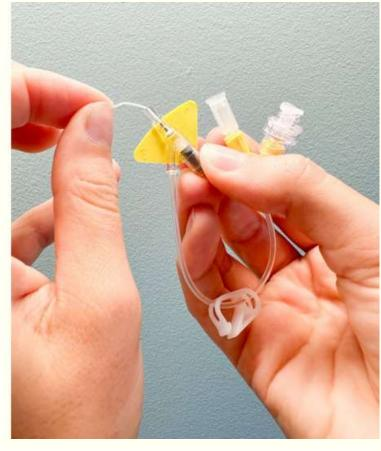


*If your child's MRI is scheduled to be done "with contrast", they may need an IV placed. Please see the steps below for IV placement preparation.

step 1

My body may need medicine in my arm. I will get this medicine through a little bendy medicine straw called an IV. I call it my "medicine straw"





step 2

To get ready for my IV, someone will look at my arm to find the right spot for the straw.



They will use a rubber band to give my arm a squeeze. Then, they will use a sponge to clean my arm.







step 3

There will be a quick poke to get the straw in the right place. The poke will come out and the straw will stay to give my body medicine.

step 4

A sticker will help the medicine straw stay in the right place. Medicine tubes will attach to the medicine straw like legos to give my body medicine.

If you have additional questions or concerns regarding how to support your child with their upcoming test / procedure, please contact our team of Certified Child Life Specialists.

Office Phone: (603) 663-3416

Please Note: Your child's plan of care may change from the steps listed, to meet your child's individual needs.